991 Series - Specification chart



991 Multi-function mortice lock (991MF)

Specifically designed for the Australasian market, the 991 multi-function case and reversible stainless steel latch bolt. allow easy conversion between functions and handing, without disassembly. Accompanied by a 30-year warranty, it is ideally suited for commercial, industrial, institutional and government buildings, where durability and security are of major importance.

- Meets Australian Lock Standard (AS 4145.2-2008) S7, S8* and SL8* for physical security, and D8 durability
- Tested rigorously in accelerated wear tests of up to 500,000 cycles
- Lock case made of high purity zinc alloy. Bolt, sub bolt and forends
- Anti-lockout feature can be configured on installation
- Lock compatibility with the award-winning QuickFix[™] technology for faster door hardware installation
- Deadlatching engages when door is in closed position
- Reversible bolt for handing
- Accepts bolt-through fixing from 41 51mm diagonal and 38 41mm for horizontal fixing door furniture
- Split spindle follower accepts 7.6 8mm spindles with no adjustment needed

Timber or metal

Door thickness 32 – 50mm (extended spindles available for thick doors)

60mm (extended backsets refer Legge 990MF)

Fire rated Four-hour fire rating (refer to fire door manufacturer)

* When installed with door furniture and anti-drill cylinder

Selection procedure

- 1. Select series according to general function e.g. V Series – Vestibule function
- 2. Select required key function e.g. No outside key
- Select final lock function e.g. Exit latch
- Select desired door furniture and finish. Found in the Allegion price book and Commercial Guide Leonardo (lever design), Satin Brass (finish)

QuickFix[™] compatible



The 991MF mortice lock is compatible with Allegion's QuickFix™ door hardware technology. The QuickFix™ fixing mechanism allows for faster installation and is featured on selected door hardware ranges.



Handle always inoperative.

Allegion New Zealand

www.allegion.co.nz

Freephone 0800 477 869

nzinfo@allegion.com

always operative

Allegion Australia

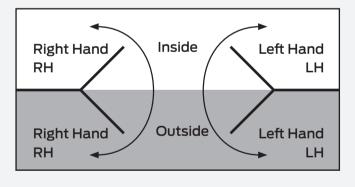
Freephone 1800 098 094 Email info.au@allegion.com

www.allegion.com.au

Functions

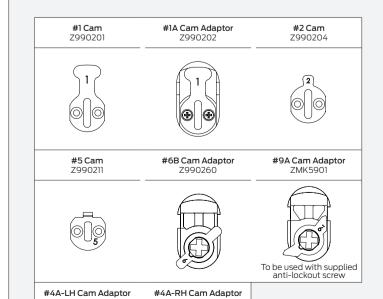
To convert the 991MF lock case to specific functions you will require the appropriate cams/ cam adaptors (shown below). Vestibule and Combination locks convert to V and C series respectively, with the exception of Passage (C57) and Exit(V55) locks (no locking bar).

Handing



Cams and adaptors

The required cam number for each function is shown next to the cylinder or turn in the chart adjacent. Orders for configured locks are supplied with indicated cam(s) and adaptor(s).



Extended backsets

- If an extended backset is required for a vestibule or combination function, the 990MF V or C mortice lock should be specified.
- Legge 990MF will continue to be supplied for N Series nightlatch, D Series deadlock and S Series sliding door functions. Refer to allegion.co.nz for configuration information on these options.

990MF specification

Door type Timber or metal

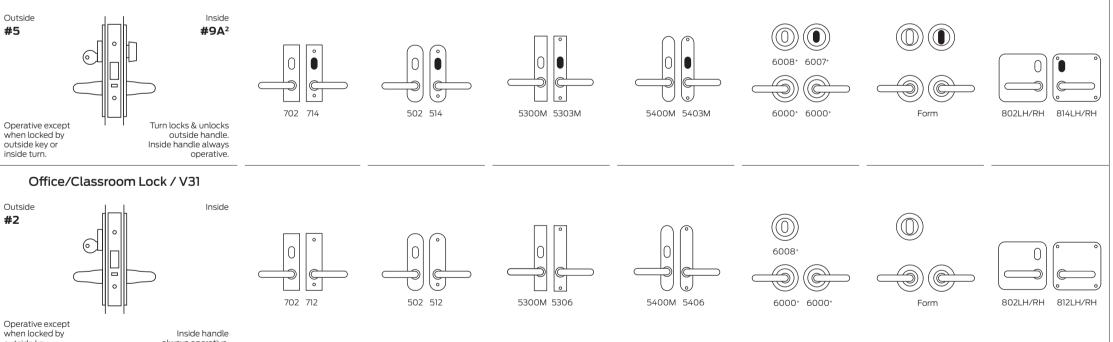
32 – 50mm (extension kits available for thick doors)

70mm, 89mm, and 127mm available (60mm refer to Legge 991MF)

Fire rated Four-hour fire rating (refer to fire door manufacturer)

V Series - Vestibule functions **OUTSIDE KEY OPERATES BOLT AT ALL TIMES** 6000/8000 Vestibule Lock / V1 (single entry) when locked by inside turn. Exterior and Exit Lock / V7 6008+ 6008+ Operative except when locked by inside key. always operative Storeroom Lock / V9

OUTSIDE KEY LOCKS AND UNLOCKS OUTSIDE HANDLE											
Series	700	500	5300	5400	6000/8000	Form	800				
Vestibule Lock / V21											
Outside #5 #6B		502 514	5300M 5303M	5400M 5403M	6008° 6000°	Form	802LH/RH 814LH/RH				
Operative except Turn locks & unlocks when locked by outside handle. outside key or Inside handle always inside turn. operative.											
Anti-Lockout Lock ¹ / V25											



Closing the door or operating the inside han Extended backsets (990MF) will require the 2. To be used with supplied anti-lockout screw.	4A-LH/RH adaptor for anti-lockout	+ Square 8000 se	ries also available. All l	All locks are shipped right handed.			
NO OUTSIDE KEY							
Series	700	500	5300	5400	6000/8000	Form	800
Exit Latch / V55							
Outside	Inside	503 512	5305 5306	5405 5406	6000+ 6000+	Form	803LH/RH 812LH/RH

ALLEGION

+ Square 8000 series also available. All locks are shipped right handed.

operative except when locked by inside or outside key.

Single Cylinder Lock / C31

